All technical data refer to the measure mm

SITEC® Rivet blind rivet nuts with plastic moulding

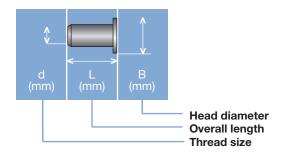
Brass | Flat head | Cylindrical | Open | without washer

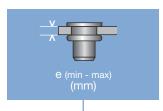
Note: SITEC $^{\otimes}$ Rivet inner thread is produced according to standard tolerances (6H, according to ISO 68-1).

Technical information can be found on the last page.



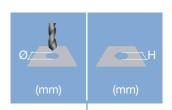
Diameter	Article number	Drilling diameter d			Е	L ₂	е		Length (I)
(d)		nominal size	max.	В	nominal size		min.	max.	nominal size
M 5	24300050300	10.3	10.5	15	1.5	9	0.5	3	15.5
M 6	24300060300	13	13.2	18	2	10	0.5	3	17.0





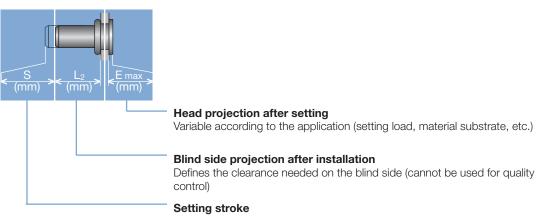
Grip range

Defines the range of total thickness of the customers part (even if it consists of more than one layer)

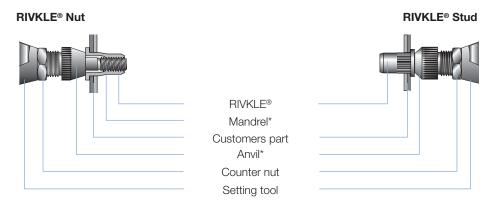


Hole geometry

If round -> diameter If hexagonal -> wigth across flats



Difference of total length before and after installation



in accordance to chosen RIVKLE®

